The NEW Grande SOQI Bed





New High-Tech Design:

Meets ergonomic needs; more stable & appeals to larger market



Design concepts:

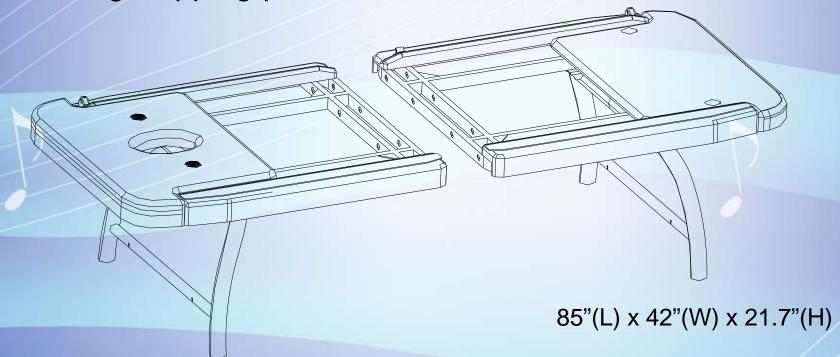
- 1. "Touch" control panel easy to operate
- Two smaller bed body parts Lighter, smaller, easy to ship and carry
- Modified leg pieces more supportive to bed body and more stable.
- 4. Modified screws and accessories easy to identify and assemble
- 5. New heat insulation strips User friendly



Feature 1 -

 Minimized bed structure – two separate bed body pieces

Easier to transport and keep packages intact during shipping process!



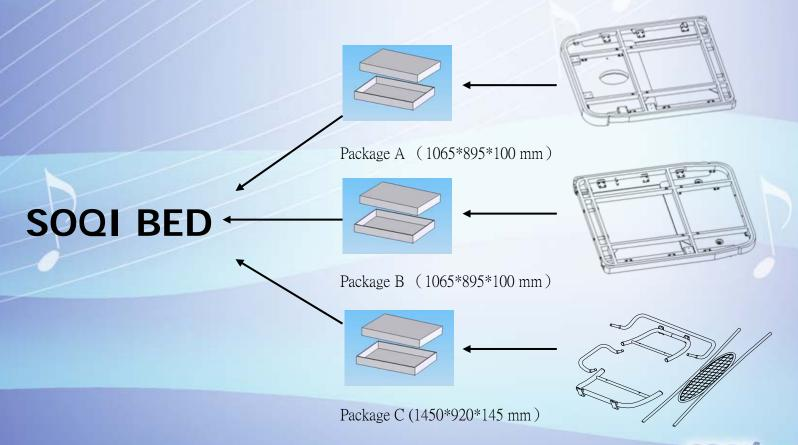




Feature 2 -

♦Product Packaging

Easier to carry and assemble!



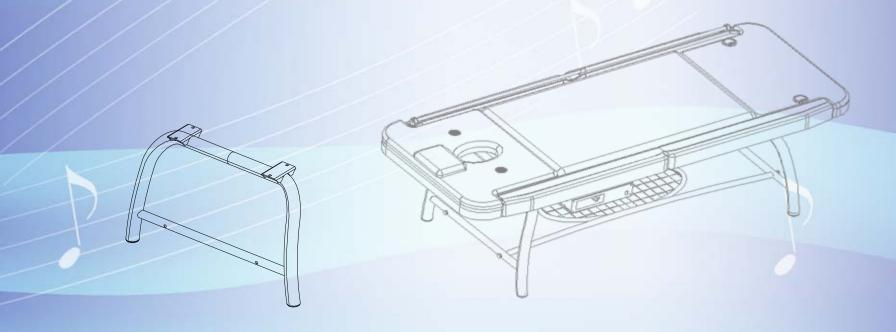




Feature 3 -

Better stability in bed body-

New leg shape design that can hold body weight up to 450 lbs.







Feature 4 -

♦New Pillow

More comfortableThe dual-lobe design supports the curve created by your head, neck and shoulders to properly align your spine and give you better rest!

♦New Bracket

More modern look





Feature 5 -

◆New Touch-Control Panel Technology

- Easy to operate & more user friendly!

 No need to press the buttons, just move your finger over the sensors to change the setting.

- The panel is turn-able; can rotate to different angles when

lying on the bed.









Place your order today!



Please contact our staff for more information!

